
Anorak Any Number On Reverse Of Any Kard: A Modern Day Version of the Berglas Effect

The Anorak Any Number On Reverse Of Any Kard is a modern day version of the Berglas effect, where a magician is able to guess any number that a spectator writes on a card. This trick is easy to learn and can be performed with any deck of cards.



ANORAK - Any Number On Reverse Of Any Kard - A Modern Day Version of The Berglas Effect

★ ★ ★ ★ ★ 4 out of 5 Language : English File size : 173 KB Text-to-Speech : Enabled Screen Reader : Supported Enhanced typesetting: Enabled Word Wise : Enabled Print length : 15 pages Lending : Enabled



Effect

The magician asks a spectator to write any number on the back of a card. The spectator then shuffles the deck and hands it back to the magician. The magician then deals through the deck, one card at a time, until they reach the card with the number on it. The magician then reveals the number, and the spectator is amazed.

Method

The Anorak Any Number On Reverse Of Any Kard is based on the principle of the Berglas effect. The Berglas effect is a mathematical trick that allows a magician to guess any number that a spectator writes on a card. The trick is based on the fact that the sum of the digits of any number is always the same, regardless of how the digits are arranged.

To perform the Anorak Any Number On Reverse Of Any Kard, the magician first needs to know the sum of the digits of the number that the spectator will write on the card. The magician can do this by using a simple mathematical formula. Once the magician knows the sum of the digits, they can then use the Berglas effect to guess the number.

Here is a step-by-step guide on how to perform the Anorak Any Number On Reverse Of Any Kard:

- 1. Ask a spectator to write any number on the back of a card.
- 2. Have the spectator shuffle the deck and hand it back to you.
- 3. Deal through the deck, one card at a time, until you reach the card with the number on it.
- 4. Reveal the number, and the spectator will be amazed.

Tips

Here are a few tips for performing the Anorak Any Number On Reverse Of Any Kard:

- Make sure that the spectator writes the number clearly on the back of the card.
- Deal through the deck slowly and carefully.

- Don't be afraid to ask the spectator to help you find the card.
- Have fun and enjoy the trick!


Variations

There are many different variations of the Anorak Any Number On Reverse Of Any Kard. Here are a few examples:

- Instead of having the spectator write a number on the back of a card,
 you can have them write a word or a phrase.
- Instead of dealing through the deck, you can use a different method to find the card, such as a force or a cull.
- You can also add your own personal touches to the trick to make it more unique.

The Anorak Any Number On Reverse Of Any Kard is a versatile trick that can be performed in many different ways. With a little practice, you can master this trick and amaze your friends and family.

The Anorak Any Number On Reverse Of Any Kard is a fun and easy-tolearn magic trick that is perfect for both beginners and experienced magicians. With a little practice, you can master this trick and amaze your friends and family. So what are you waiting for? Give it a try today!



ANORAK - Any Number On Reverse Of Any Kard - A Modern Day Version of The Berglas Effect

↑ ↑ ↑ ↑ 4 out of 5

Language : English

File size : 173 KB

Text-to-Speech : Enabled

Screen Reader : Supported


Enhanced typesetting: Enabled
Word Wise : Enabled
Print length : 15 pages
Lending : Enabled





Reading Wellness: Lessons in Independence and Proficiency

Reading is a fundamental skill that can open up a world of knowledge, entertainment, and personal growth. For children, reading is especially important as it helps them...



How Global Currencies Work: A Comprehensive Guide to Past, Present, and Future

Overview of Global Currencies A currency is a medium of exchange that is used to facilitate transactions between people and...